# UNITED STATES SECURITIES AND EXCHANGE COMMISSION WASHINGTON, D.C. 20549

**FORM 10-Q** QUARTERLY REPORT PURSUANT TO SECTION 13 OR 15(d) OF THE SECURITIES **EXCHANGE ACT OF 1934** The state of the s ☐ TRANSITION REPORT PURSUANT TO SECTION 13 OR 15(d) OF THE SECURITIES **EXCHANGE ACT OF 1934** (Exact Name of Registrant as Specified in its Charter) **Delaware** 46-2950970 (State or Other Jurisdiction of (I.R.S. Employer **Incorporation or Organization**) Identification No.) 1211 Avenue of the Americas, New York, New York 10036 (Address of Principal Executive Offices) (Zip Code)


## NEWS CORPORATION FORM 10-Q TABLE OF CONTENTS

Page


### **CONSOLIDATED STATEMENTS OF OPERATIONS** (Unaudited; millions, except per share amounts)

### CONSOLIDATED STATEMENTS OF CASH FLOWS (Unaudited; millions)

		For the ni ended N	ne months Iarch 31,
	Notes	2016	2015
Operating activities:			
• • • • • • • • • • • • • • • • • • • •		\$ 📜	\$ 17
		<del></del>	
A line in the second se		ı	<u>"</u>
		1	<i>A</i>
	4	i <sup>4</sup>	¥. <sub>7</sub>
^ · · · · · · · · · · · · · · · · · · ·	<b>#</b>	1	1
	1	1 ′	-
		1	4
A		4 4	÷
		÷ .	/ I
		1 7'	71.
Investing activities:			
, i • • • • • • • • • • • • • • • • • •		7/	1 7
		T	17
· · · · · · · · · · · · · · · · · · ·		Ä	, <b>A</b>
•			
Financing activities:			
·	~	Ä	
		Ä	L
		<del>.</del> 11	11
· . · · · · · · · · · · · · · · · · · ·			$\longrightarrow$
		<del>-1/ ×</del>	<del></del>
		17	7 · · ·
			<u> </u>
*X X **X ** X* ** ** * ** * ** * ** *		\$	\$ , , ,



## NEWS CORPORATION NOTES TO THE UNAUDITED CONSOLIDATED FINANCIAL STATEMENTS



#### NOTES TO THE UNAUDITED CONSOLIDATED FINANCIAL STATEMENTS

STATE OF A STATE OF A

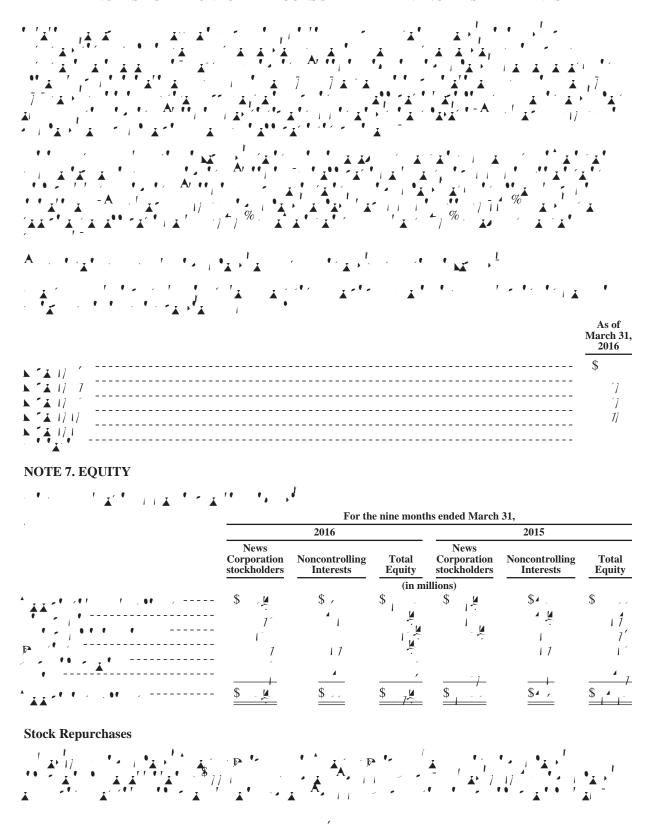
Fi cal 2015

		e months ended
	2016	2015
	(in n	nillions)
· · · · · · · · · · · · · · · · · · ·	\$	\$ 4
	4	1
	\$4	\$ , #
A · A · A · A · A · A · A · A · A · A ·	<b>*</b> ,   <b>*</b> ,	7 17 <b>* *</b> *
	As o March 2010	31, June 30,
	,	n millions)
, , , ,	\$	\$4 <u>¥</u>
* * * * * * * * * * * * * * * * * * *	\$	\$1,4
, , , ,		<b>A</b>
	\$	\$
· * * * * · · · · · · · · · · · · · · ·	<u>\$</u>	= \$,
NOTE 4. RESTRUCTURING CHARGES		
Fi cal 2016		
		, \$, <u>*</u>

\$\frac{1}{4}\frac{1}{4

		201		ree mont	hs ended Marc	201	15	
	One time employee termination benefits	Facility related costs	Other costs	Total	One time employee termination benefits	Facility related costs	Other costs	Total
					llions)			
* <b></b>	\$ , ,	\$	\$	\$ .	\$ ,	\$ .	\$	\$
<b>A</b> 7	1 🛬			l ÷	1			1
	,			,				
* <b>XX</b> ,*** / , <b>N</b> /	\$ 📜	\$	\$ ~	\$ 📜	\$ .	\$	\$ .	\$
			For the ni	ne month	s ended March	ı 31,		
		201	6			201	5	
	One time employee termination benefits	Facility related costs	Other costs	Total	One time employee termination benefits	Facility related costs	Other costs	Total
A 0 (01 1 00	\$ 4,	\$ 4	\$ .	(in mil	lions) \$ ,	\$ ,	\$	\$
<b>A</b>	¥.F.	Ψ	Ψ -	<sup>Ψ</sup> 1	<u> </u>	Ψ ,	γ ,	\$ 17
)	,			,	1'.			17
•	<u> </u>			<u> </u>	—			
· · · · · · · · · · · · · · · · · · ·	\$ <u>#</u>	\$	\$	\$ 📜	\$	\$	\$	\$ 1
<b>A</b> 1		• •	'\$					
A	ă´ ,	, ' <b>X</b> ' ,	J. A. P.	1		-	XX.	**
* * /	1				<b>A</b>			
NOTE 5. INVESTMENTS								
, . ,		, • ,	<i>1</i> •					
	,				Owner	ship		
					Percenta March	ge as of 1 31,		As of une 30,
					201		2016	2015
							(in millior	is)
								и.
, , , , , , , , , , , , , , , , , , ,					4	, %	\$ 4, \$	- Z=/-
	• /				<u>r</u>	<i>%</i>	\$ 4, \$	- <del>-</del>
	• /				<u>r</u>	, % . <b>A</b>	\$ <b>4</b> , \$	, , , , , , , , , , , , , , , , , , ,
A X X X X X X X X X X X X X X X X X X X	• · · ·				<u>r</u>		\$ <b>4</b> , \$	7 1
A X X X X X X X X X X X X X X X X X X X					<b>_</b>		1'	7
A X X X X X X X X X X X X X X X X X X X	• /				<b>_</b>		1'	7
AXX						, <b>A</b>	71 -1/ \$	7
A		• • • ,	, <sub>1</sub> % Å,				71 -1/ \$	7


## NEWS CORPORATION NOTES TO THE UNAUDITED CONSOLIDATED FINANCIAL STATEMENTS



## NEWS CORPORATION NOTES TO THE UNAUDITED CONSOLIDATED FINANCIAL STATEMENTS



#### **Dividends**



#### NOTE 8. EQUITY BASED COMPENSATION



#### NOTES TO THE UNAUDITED CONSOLIDATED FINANCIAL STATEMENTS

#### **Performance Stock Units**

#### **Restricted Stock Units**

2016



201

#### NOTES TO THE UNAUDITED CONSOLIDATED FINANCIAL STATEMENTS

#### NOTE 9. EARNINGS PER SHARE

	2016 (in mill \$ 1 7	2015 lions, except \$ 4	2016 per share an \$ 7	2015 nounts) \$ 4/
	\$ 17 ————————————————————————————————————	\$ 4 ·	\$ 1 1 7 S	\$ <u>*</u>
	<u>u</u> ,	— ₩	7	
				11
				<del></del>
	\$ #	\$ .	\$ .,	\$
		<del></del>	<del>* 11</del>	Ψ <u>+</u>
	1/ ī	7 7	1/ 7/	1/
<b>★</b> , <b>★</b> , <b>★</b> , <b></b>	<u> </u>	<u></u>	<u></u>	<u> </u>
	\$ , 7 -	\$ 7 7 7	\$ , - ,	\$ / 4
	\$	\$ , - <u>*</u>	\$ , -7	\$ , -

#### NOTES TO THE UNAUDITED CONSOLIDATED FINANCIAL STATEMENTS


#### C i ge cie

. • •


## NEWS CORPORATION NOTES TO THE UNAUDITED CONSOLIDATED FINANCIAL STATEMENTS



### NOTES TO THE UNAUDITED CONSOLIDATED FINANCIAL STATEMENTS



• •



#### NOTES TO THE UNAUDITED CONSOLIDATED FINANCIAL STATEMENTS


#### NOTE 11. PENSION AND OTHER POSTRETIREMENT BENEFITS

		Pension	benefits		Postre	tirement
	Don	nestic	Fo	reign		nefits
		For the	three mon	ths ended I	March 31,	
	2016	2015	2016	2015	2016	2015
			(in n	nillions)		
, , , , , , , , , , , , , , , , , , ,	\$	\$	\$	\$	\$	\$
	¥	<u>*</u>	1		1	1
A	*	•	<u>,</u>	,		
A			٠.		1	Ä
		<u> </u>			<u> </u>	<u> </u>
111 /, // 1. ,	\$	\$	\$	\$	\$	\$

		Pension	benefits		Postret	tirement
	Don	Domestic		Foreign		efits
	For the nine months ended March 31,					
	2016	2015	2016	2015	2016	201:
			(in n	nillions)		
. , , , , , , , , , , , , , , , , , , ,	\$	\$	\$ ,	\$	\$	\$
- 1 1 , 1 p. 1 , / 1 , / 1 ,				,	Ä	
, n, , , , , , , <del>^</del>	M	1	1	4 📜	•	
'A	•		•			
A		1			4	
, <b>                                    </b>						
	\$	\$	\$	\$	\$	\$
	Ψ	Ψ	Ψ	Ψ	Ψ	Ψ

#### NOTE 12. INCOME TAXES

#### NOTES TO THE UNAUDITED CONSOLIDATED FINANCIAL STATEMENTS



#### **NOTE 13. SEGMENT INFORMATION**

		AI AAA	**************************************
For the the ended M	ree months larch 31,	For the ni ended M 2016 illions)	ine months larch 31, 2015
\$ 1	\$ 4	\$	\$14
\$ 1'	\$ \$	\$ 4 4	\$ <b>4 4</b>
	/, 		<u> </u>
\$ 17	\$ 4.	\$	\$ 4/

	As of March 31, 2016	As of June 30, 2015
	(in mil	lions)
	\$	\$
A • • • • • • • • • • • • • • • • • • •	\$4	\$4.,4
		<del></del>
	As of March 31, 2016 (in mill	2015
	\$ 7.7 2.71	\$
~ <b>*</b>	\$ <u>}</u>	\$ <sub>1</sub>
NOTE 14. ADDITIONAL FINANCIAL INFORMATION  Recei able , e		
A X	As of March 31, 2016 (in mil	As of June 30, 2015    June 30, 2015
	\ \ \ \ \ \ \ \ \ \ \ \ \ \ \ \ \ \ \	7

O he C	e  A  e		
, • • ,	/ <b>*</b>	• • • • • •	· , · , i


	As of March 31, 2016 (in mill	As of June 30, 2015 lions)
, , ,	\$ . /	\$,
A	4 ,	1
, (1), (1), (2), (3), (3), (4), (4), (4), (4), (4), (4), (4), (4	4	<del></del>

Ohe, e	?			
	7 × 1 1	 • •	,	

	For the three months ended March 31,		ns For the nine mo ended March	
	2016	2015	2016	2015
		(in mil		
	\$	\$	\$	\$
	'		,	1.*
				17
		M		' <i>'</i> <u>'</u>
	<u> </u>			
· · · · · · · · · · · · · · · · · · ·	\$	\$	\$ .	\$ ,
		===		<del></del>
		A ,	• •	1.
		,	-	• • •
A	• ,			
-A	• •		_ ! _	\$
			<b>*</b> , , <b>*</b>	• •
	1	<b>A</b>		



#### OVERVIEW OF THE COMPANY'S BUSINESSES



#### **News and Information Services**


#### **Digital Real Estate Services**


#### **Cable Network Programming**

X

#### Other

#### OTHER BUSINESS DEVELOPMENTS





#### RESULTS OF OPERATIONS

Re l fOeai F he heeadie h e ded Mach 31, 2016 e he heeadie h e ded Mach 31, 2015

	For the three months ended March 31,			For the nine months ended March 31,				
	2016	2015	Change	% Change	2016	2015	Change	% Chang
(in millions, except %)			Better	r/(Worse)			Better	r/(Worse)
A	\$ 7.	\$ 7 × 7 × 7 × 7 × 7 × 1 × 1 × 1 × 1 × 1 ×	\$ 77 	% % %	\$ 7 M	\$ <sub>17</sub>	\$ 7	, % 4 % 4 %
	7	17	1) <u>u</u>	, %   %   %	7/2/7	4	i ii	, % , %
	17/	1.# 1,	17/	, %	17)	4 27	17]	% 1 %

NAMG e le e cha ge

De eciai a da izai para da izai

Re c i g cha ge

\$\frac{1}{4}\frac{1}{4

E i ea i g faffilia e

Ohe, e

	For the three months ended March 31,		ths ended For the nine mod March 3	
(in millions)	2016	2015	2016	2015
	\$   .	\$	\$   .	\$
<b>A</b> , <b>A</b>	<u>#</u>	\$	\$ ,	\$ ,
**************************************			,	,',
A	A		i i i	\$, *
Ic e a be efi (e e e)  \$ 1		X X X X X X X X X X X X X X X X X X X	, , , , , , , , , , , , , , , , , , ,	X / 1 ,
\$\\ \\ \\ \\ \\ \\ \\ \\ \\ \\ \\ \\ \\		\$ W		* * * * * * * * * * * * * * * * * * *
	, ,,,,,,,,,,,,,,,,,,,,,,,,,,,,,,,,,,,,	\ \ \ \ \ \ \ \ \ \ \ \ \ \ \ \ \ \ \	17 <del>*</del> *	'

AA, I AA, I

					For the nine months ended March			rch 31,
					2016		20	
(in millions)				]	Revenues	Segment EBITDA	Revenues	Segment EBITDA
					\$ <sub>1</sub>	\$ 4 14	\$4 1	\$ <u>u</u> <u>u</u>
*					\$ ,	\$	\$ ,,	\$,,
Ne adIf ai Se ice	• 🛧 !		ths ended M	Iarch 3	. For 1	the nine mor	nths ended M	Iarch 31.
	2016	2015	Change %		_			% Change
(in millions, except %)			Better/(V					(Worse)
Total Revenues	\$ // -// 1,231	\$ / 1,353	\$ // (122)	4 % 4 % (9)% (9)%	3,92		- <del>- 17-</del>	% % % (9)% %
Segment EBITDA	<b>\$ (187</b> )	\$ 113	<u>\$(300)</u>	**	\$ 5	54 \$ 43	4 \$(380)	<u>(88)%</u>
	<b>A</b>			(本)	\$ 77 1	%		,
	,				*	i i		· · · · · · · · · · · · · · · · · · ·

For the three months ended March 31,

\$\frac{1}{1} \times \frac{1}{1} \times \frac{1}{1}

	For the three months ended March 31,			For the nine months ended March 31,			s ended	
	2016	2015	Change	% Change	2016	2015	Change	% Change
(in millions, except %)			Bette	r/(Worse)			Better	/(Worse)
A	\$ ,,	\$4.	- 1	¥ %	\$ 4.	\$4.	\$ /	%
Total Revenues	194	170	24	14 %	593	436	157	<del>36 %</del>
>	\$ 39	\$ 42	\$ (3)	(7)%	\$ 169	\$ 156	\$\frac{13}{13}	<u>y</u> % 8 %

	For the three months ended March 31,			For the	nine mon	ths ended	March 31,	
	2016	2015	Change	% Change	2016	2015	Change	% Change
(in millions, except %)			Better	/(Worse)			Better	/(Worse)
, <b>, , ,</b> ,	1	_	1	**	2	_	2	**
Segment EBITDA	\$(44)	\$ (54)	<del></del>	1 % 19%	\$(136)	\$(161)	<del>1/-</del> <b>\$25</b>	16%

#### LIQUIDITY AND CAPITAL RESOURCES

C e Fi a cial C di i

### I e P cha e fE i Sec i ie

#### Di ide d

A TO THE RESIDENCE OF A CONTROL OF A CONTROL

S ce a dUe fCah F he ie he ded Mach 31, 2016 e he ie he ded Mach 31, 2015	
*** **** *** *** * * * * * * * * * * *	
For the nine months ended March 31,  2016  \$ 7	
\$\frac{1}{1}\frac{1}\frac{1}{1}\frac{1}{1}\frac{1}{1}\frac{1}{1}\frac{1}{1}\frac{1}{1}\frac{1}{1}\frac{1}{1}\frac{1}{1}\frac{1}{1}\frac{1}{1}\frac{1}{1}\frac{1}{1}\frac{1}{1}\frac{1}{1}\frac{1}\frac{1}{1}\frac{1}\frac{1}{1}\frac{1}\frac{1}\frac{1}{1}\frac{1}\frac{1}{1}	
**************************************	
For the nine months ended March 31,	
*** ** * * * * * * * * * * * * * * * *	
17	
\$ 771 \$ 771	
For the nine months ended March 31, 2016 2015	
* * * * * * * * * * * * * * * * * * *	

All of the state o

	For the nine mon	ths ended March 31,
	2016	2015
	(in n	nillions)
	\$ <sub>1</sub>	\$ 71-
, , , , , , , ,	<del></del>	<del></del>
	4	1 7
A . A . A . A . A . A . A . A . A . A .	<u>"</u>	<u>7</u> 7
	\$	\$44
**************************************		1/

 $A = \{ (x_1, \dots, x_n), (x_n, y_n) \}_{x_n} = \{ (x_1, \dots, x_n), (x_n, y_n) \}_{x_n} = \{ (x_1, \dots, x_n) \}_{x_n} = \{ (x_1, \dots, x_n$ 

## ITEM 3. QUANTITATIVE AND QUALITATIVE DISCLOSURES ABOUT MARKET RISK




#### ITEM 4. CONTROLS AND PROCEDURES

#### (a) Disclosure Controls and Procedures



### (b) Internal Control Over Financial Reporting



# ITEM 1. LEGAL PROCEEDINGS



U.K. Newspaper Matters and Related Investigations and Litigation

A . I A . I

<u>V</u> , .

#### Other


# Risks Related to the Company's Business

A T A A A


.1( 60. 2 4(.1 )-2 )-2 2(

, ( )-4 .1( )-2 ( )-2 3( ')-2 4.

- 1 × 1



### ITEM 2. UNREGISTERED SALES OF EQUITY SECURITIES AND USE OF PROCEEDS



	Total Number of Shares Repurchased (in thousand	Average Price Paid per Share ls, except per shar	Total Cost of Purchase amounts)
	7	\$   -	\$

#### ITEM 6. EXHIBITS

**X** / -


#### **SIGNATURE**



PX \*\* 1 1/ -

# **Chief Executive Officer Certification**

Required by Rules 13a-14 and 15d-14 under the Securities Exchange Act of 1934, as amended



## **Chief Financial Officer Certification**

Required by Rules 13a-14 and 15d-14 under the Securities Exchange Act of 1934, as amended

1 2 1/ -

The state of the s

1 2 1/